
ASSET BOOK 2020/3-3Q



Otemachi Park Building, 1-1, Otemachi 1-chome, Chiyoda-ku, Tokyo 100-8133, Japan

TEL +81-3-3287-5200 https://www.mec.co.jp/



Experience and Track Record in Marunouchi

1890

1900

1910

1920

1940

1960


1970

1980

1990

2016

2019



Starting from Scratch

Purchase of Marunouchi Land and Vision of a Major Business Center 1950





The history of Tokyo's Marunouchi area began in 1890 when Yanosuke Iwasaki purchased the area at the request of the Meiji government of Japan.

At the time, the area was an expanse of flat, grassy fields that became known as Mitsubishigahara, or Mitsubishi Fields. Iwasaki's reasoning behind this acquisition was his belief that for Japan to become a modern nation, the country needed a business center such as that of New York or London. The purchase price was ¥1.28 million, about three times Tokyo's annual budget at the time—a massive sum that speaks to the boldness and inspiration of Iwasaki's decision.

1890s - 1950s First Pha Developi

First Phase of Development

Dawning of a Full-Scale Business Center Development

The construction of the area's first modern office Building, Mitsubishi Ichigokan, was completed in 1894. Soon after, three-story redbrick office Buildings began springing up, resulting in the area becoming known as the "London Block."

Following the opening of Tokyo Station in 1914, the area was further developed as a business center. American-style large reinforced concrete Buildings lined the streets. Along with the more functional look, the area was renamed the "New York Block."

1960s - 1980s

Second Phase of Development

An Abundance of Large-Capacity
Office Buildings Reflecting a
Period of Rapid Economic Growth

As Japan entered an era of heightened economic growth, there was a sharp increase in demand for office space. Through the Marunouchi remodeling plan that began in 1959, the area was rebuilt with large-scale office buildings, providing a considerable supply of highly integrated office space. Sixteen such buildings were constructed, increasing the total available floor space by more than five times. In addition, Naka-dori Avenue, stretching from north to south through the Marunouchi area, was widened from 13 meters to 21 meters.

The 1980s marked the appearance of high-rise buildings more than 100 meters tall in the area. However, even amid this changing skyline, the Marunouchi area remained a business center with beautiful scenic views of the waters and green woods of the Imperial Palace.

In 1998, Mitsubishi Estate began to redevelop the area around Tokyo Station in the first stage of its Marunouchi Redevelopment Project. Based on the concept of "Pursuing diverse and multifunctional urban development," the project aimed to create a landscape that would give a new image to the area, which had up until then been purely a business area. Starting with the completion of the Marunouchi Building in 2002, Mitsubishi Estate rebuilt six buildings in line with the new concept. Moreover, we widened the sidewalks of Naka-dori Avenue from six meters to seven meters, began holding seasonal events, and took other measures to transform the area into a space with a vibrant and bustling atmosphere.

From 2008, the focus shifted to make the Marunouchi Redevelopment Project broader and more comprehensive in its second stage. Redevelopment began with the construction of the Marunouchi Park Building and Mitsubishi Ichigokan. By spreading the vibrant and bustling atmosphere of Marunouchi to Otemachi and Yurakucho, and establishing a financial business center and a greater amenity infrastructure the project strengthened the international competitiveness of the area. Through the addition of a museum and other art and cultural facilities as well as the pursuit of eco-friendly development, Mitsubishi Estate has aimed to give the area a fresh appeal based on a new sense of values.

1998 1998 - 20072000 Third Phase of **Development** 2002 (First Stage of the Marunouchi Redevelopment Project) 2004 Turning Marunouchi into a Vibrant and Bustling Area 2006 2008 2008 - Present Day 2010 Third Phase of 2012 **Development** (Second Stage of 2014 the Marunouchi Redevelopment Project)

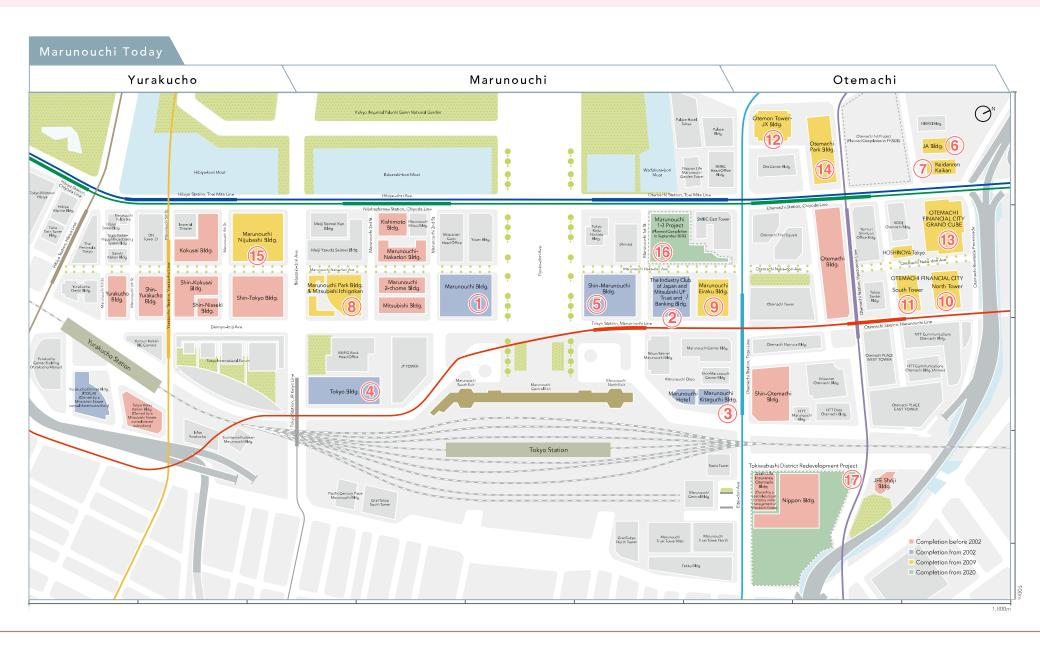
More Comprehensive


MITSUBISHI ESTATE CO., LTD. 1

Focus Shifted to Make the Marunouchi

Redevelopment Project Broader and





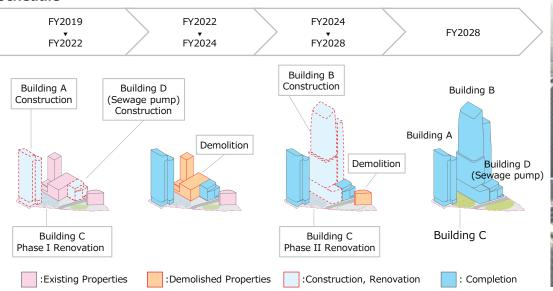


Marunouchi

Tokyo Tokiwabashi Project


	Building A	Building B	Building C	Building D			
Name		Tokyo Tokiwa	abashi Project				
Location		Chiyoda,Tokyo a	and Chuo, Tokyo				
Site Area		31,400㎡					
Total Floor Area	146,000㎡	490,000㎡	20,000m ²	30,000㎡			
Floor Area Ratio		1,76	50%				
Floors(above ground / below ground) Height	40/5 212m	61/5 390m	1/4	9/3 65m			
Construction Begins	Jan. 2018	FY2024	Jan. 2018	Apr. 2017			
Expected Completion	Jun. 2021 FY2028 FY2028 Mar. 20						
Map Number	100						

Schedule





©Mitsubishi Jisho Sekkei Inc.



Marunouchi


The Latest Projects



Name	Marunouchi 1-3 Project
Location	Chiyoda, Tokyo
Site Area	11,200㎡
Total Floor Area	181,000㎡
Floor Area Ratio	1,300%
Floors(above ground / below ground)	Tower Wing: 29/4 Annex Wing: 10/4
Construction Began	Jan. 2018
Expected Completion	Sep. 2020
Map Number	•



Name	Tokyo Tokiwabashi Project Building A
Location	Chiyoda, Tokyo and Chuo, Tokyo
Site Area	31,400㎡ (Project Total)
Total Floor Area	146,000㎡ (Building A)
Floor Area Ratio	1,760% (Project Total)
Floors(above ground / below ground)	40/5
Construction Began	Jan. 2018
Expected Completion	Jun. 2021
Map Number	•



Marunouchi

Redevelopment Buildings












Name	Marunouchi Building	The Industry Club of Japan· Mitsubishi UFJ Trust and Banking Building	Marunouchi Kitaguchi Building (Marunouchi Oazo)	Tokyo Building	Shin-Marunouchi Building
Location	Chiyoda, Tokyo	Chiyoda, Tokyo	Chiyoda, Tokyo	Chiyoda, Tokyo	Chiyoda, Tokyo
Site Area	10,000㎡	8,100m²	23,800㎡ (Entire Marunouchi Oazo)	8,100m²	10,000㎡
Total Floor Area	159,800㎡	109,900㎡	65,600m ²	149,300㎡	195,400㎡
Floor Area Ratio	1,437%	1,234%	1,272%	1,700%	1,760%
Leasable Area	76,200㎡	40,500㎡	53,600㎡	83,400m²	103,500㎡
Floors(above ground / below ground)	37/4	30/4	29/4	33/4	38/4
Completion	Aug. 2002	Feb. 2003	Aug. 2004	Oct. 2005	Apr. 2007
Map Number	1	2	3	4	\$



Marunouchi

Redevelopment Buildings














		Sand St. Company		A BOOK OF THE REAL PROPERTY OF THE PERSON OF		
Name	JA Building	Keidanren Kaikan	Marunouchi Park Building	Marunouchi Eiraku Building	OTEMACHI FIN	NANCIAL CITY
Name	JA Building	Keidailieli Kaikail	Marunouchi Park building	Marunouchi Eliaku bulluliig	North Tower	South Tower
Location	Chiyoda, Tokyo	Chiyoda, Tokyo	Chiyoda, Tokyo	Chiyoda, Tokyo	Chiyoda, Tokyo	Chiyoda, Tokyo
Site Area	13,400ml		00㎡ 12,000㎡		14,100m²	
Total Floor Area		000㎡ likkei, JA, and Keidanren)	195,600㎡	139,700㎡	109,600㎡	133,200㎡
Floor Area Ratio	1,59 for total of 3 buildings (N	90% likkei, JA, and Keidanren)	1,565%	1,593%	1,57	0%
Leasable Area	33,100㎡	15,400㎡	117,400㎡	49,600㎡	27,200㎡	59,100㎡
Floors (above ground / below ground)	37/3	23/4	34/4	27/4	31/4	35/4
Completion	Apr. 2009	Apr. 2009	Apr. 2009	Jan. 2012	Oct. 2012	Oct. 2012
Map Number	6	7	8	9	(1)	(1)



Marunouchi

Redevelopment Buildings










Name	Otemon Tower•JX Building	OTEMACHI FINANCIAL CITY GRAND CUBE	Otemachi Park Building	Marunouchi Nijubashi Building
Location	Chiyoda, Tokyo	Chiyoda, Tokyo	Chiyoda, Tokyo	Chiyoda, Tokyo
Site Area	6,900m ^²	9,800m²	9,300m²	9,900㎡
Total Floor Area	107,600㎡	193,600㎡	151,700㎡	174,100㎡
Floor Area Ratio	1,400%	1,650%	1,400%	1,500%
Leasable Area	44,500㎡	131,400ml	84,200m²	78,400㎡
Floors (above ground / below ground)	22/5	31/4	29/5	30/4
Completion	Nov. 2015	Apr. 2016	Jan. 2017	Oct. 2018
Map Number	@	(3)	(4)	(5)



Tokyo

The Latest Projects(Outside of Marunouchi)












Name	msb Tamachi(musubu Tamachi) (Tower S)	Link Square Shinjuku	CO·MO·RE YOTSUYA (Comore Yotsuya)	Kita Aoyama 2-chome Project	Kokusai Shin-Akasaka Building Redevelopment Project
Location	Minato, Tokyo	Shibuya, Tokyo	Shinjuku, Tokyo	Minato, Tokyo	Minato, Tokyo
Site Area	11,700㎡	4,100㎡	17,900㎡	2,300m ^d	13,100㎡
Total Floor Area	138,300㎡	44,100㎡	139,700㎡	22,900m ^d	To be determined
Floors (above ground / below ground)	31/2	16/2	31/3 (Office Wing)	20/2	To be determined
Construction Began	-	Jun. 2017	Sep. 2016	Dec. 2017	To be determined
Expected Completion	May 2018	Aug. 2019	Jan. 2020	Apr. 2020	To be determined



Nationwide

Major Properties









Name Yokohama Lar	Yokohama Landmark Tower	Dai Nagoya Building	Hirokoji Cross Tower(A)·Former The	Grand Front Osaka		
INGITIC	TOROHama Landmark Tower	Dai Nagoya Bulluliig	Bank of Nagoya Building(B)	South Building(Tower A)	North Building(Tower B, C)	
Location	Yokohama, Kanagawa	Nagoya, Aichi	Nagoya, Aichi	Osaka, Osaka	Osaka, Osaka	
Site Area	38,100㎡	9,200m²	4,600㎡	10,600㎡	22,700m²	
Total Floor Area	392,900㎡	148,100m²	A: 44,200㎡ B: 4,900㎡	188,800m²	295,500㎡	
Leasable Area	219,800㎡	81,300㎡	34,200ml	77,500㎡	24,700m²	
Floors (above ground / below ground)	70/4	34/4	A: 21/1 B: 6/1	38/3	Tower B: 38/3 Tower C: 33/3	
Completion	Jul. 1993	Oct. 2015	Feb. 2018	Mar. 2013	Feb. 2013	




List of Properties

Name	Location	Site Area	Total Floor Area	Leasable Area	Floors(above ground / below ground)	Completion
Marunouchi Area						
Otemachi Building	Chiyoda, Tokyo	10,500m²	111,300㎡	75,000m²	9/3	Apr. 1958
Shin-Otemachi Building	Chiyoda, Tokyo	8,500m²	88,800m²	62,000m ²	10/3	Dec. 1958
Nippon Building	Chiyoda, Tokyo	16,500m²	120,500m²	49,700㎡	14/4	Jul. 1962
Marunouchi Nakadori Building	Chiyoda, Tokyo	4,500m²	46,100m²	29,600m ²	10/4	Jan. 1963
Shin-Tokyo Building	Chiyoda, Tokyo	9,800m²	106,000m²	73,200㎡	9/4	Jun. 1963
Marunouchi 2-chomeBuilding	Chiyoda, Tokyo	3,700㎡	46,000m²	31,700㎡	10/4	Jul. 1964
Shin-Kokusai Building	Chiyoda, Tokyo	7,000㎡	77,500㎡	41,400m²	9/4	Sep. 1965
Yurakucho Building	Chiyoda, Tokyo	3,600m²	42,200m²	23,300m²	11/5	May 1966
Kokusai Building	Chiyoda, Tokyo	5,600m²	76,900m²	42,200㎡	9/6	Sep. 1966
Shin-Yurakucho Building	Chiyoda, Tokyo	7,200㎡	83,700m²	52,200㎡	14/4	Jan. 1967
JFE Shoji Building	Chiyoda, Tokyo	1,500㎡	14,300m²	10,500㎡	13/3	Feb. 1972
Mitsubishi Building	Chiyoda, Tokyo	5,700㎡	60,400m²	38,100㎡	15/4	Mar. 1973
Kishimoto Building	Chiyoda, Tokyo	3,200㎡	34,000m²	8,700m²	11/2	Jul. 1980
Shin-Nisseki Building	Chiyoda, Tokyo	2,500m²	26,600m²	5,700m²	11/2	Jul. 1981
Hibiya Kokusai Building	Chiyoda, Tokyo	10,400m²	128,400m²	71,000㎡	31/5	Oct. 1981
Marunouchi Building	Chiyoda, Tokyo	10,000m²	159,800㎡	76,200㎡	37/4	Aug. 2002
The Industry Club of Japan Mitsubishi UFJ Trust and Banking Building	Chiyoda, Tokyo	8,100m²	109,900㎡	40,500m²	30/4	Feb. 2003
Marunouchi Kitaguchi Building (Marunouchi Oazo)	Chiyoda, Tokyo	23,800㎡ (Entire Marunouchi Oazo)	65,600m²	53,600m²	29/4	Aug. 2004
Tokyo Building	Chiyoda, Tokyo	8,100m²	149,300㎡	83,400m²	33/4	Oct. 2005
Shin-Marunouchi Building	Chiyoda, Tokyo	10,000㎡	195,400㎡	103,500m ²	38/4	Apr. 2007




List of Properties

Name	Location	Site Area	Total Floor Area	Leasable Area	Floors(above ground / below ground)	Completion
JA Building	Chiyoda, Tokyo	13,400m ²	236,000m²	33,100m ²	37/3	Apr. 2009
Keidanren Kaikan	Chiyoda, Tokyo	13,400111	for total of 3 buildings (Nikkei, JA, and Keidanren)	15,400m ²	23/4	Apr. 2009
Marunouchi Park Building	Chiyoda, Tokyo	12,000m ²	195,600㎡	117,400㎡	34/4	Apr. 2009
Marunouchi Eiraku Building	Chiyoda, Tokyo	8,000m²	139,700m²	49,600m²	27/4	Jan. 2012
OTEMACHI FINANCIAL CITY North Tower	Chiyoda, Tokyo	14.100-2	109,600㎡	27,200㎡	31/4	Oct. 2012
OTEMACHI FINANCIAL CITY South Tower	Chiyoda, Tokyo	14,100m	133,200㎡	59,100㎡	35/4	Oct. 2012
Otemon Tower·JX Building	Chiyoda, Tokyo	6,900m²	107,600㎡	44,500㎡	22/5	Nov. 2015
OTEMACHI FINANCIAL CITY GRAND CUBE	Chiyoda, Tokyo	9,800m²	193,600㎡	131,400㎡	31/4	Apr. 2016
Otemachi Park Building	Chiyoda, Tokyo	9,300m²	151,700㎡	84,200㎡	29/5	Jan. 2017
Marunouchi Nijubashi Building	Chiyoda, Tokyo	9,900m²	174,100㎡	78,400m²	30/4	Oct. 2018
Marunouchi 1-3 Project	Chiyoda, Tokyo	11,200m²	181,000m²	-	Tower Wing: 29/4 Annex Wing: 10/4	Sep. 2020
Tokyo Tokiwabashi Project	Chiyoda, Tokyo and Chuo, Tokyo	31,400m ²	Building A: 146,000m Building B: 490,000m Building C: 20,000m Building D: 30,000m	-	Building A: 40/5 Building B: 61/5 Building C: 1/4 Building D: 9/3	Building A: Apr. 2021 Building B: FY2028 Building C: FY2028 Building D: Mar. 2022
Tokyo (Outside of Marunouchi)						
Mitsubishi Chemical Nihonbashi Building	Chuo, Tokyo	1,700㎡	18,800m²	11,600ന്	9/3	Sep. 1965
Mita Kokusai Building	Minato, Tokyo	20,800m²	111,700㎡	77,100㎡	26/3	Jun. 1975
Shin-Aoyama Building	Minato, Tokyo	10,200㎡	101,600㎡	60,000m²	23/4	Oct. 1978
Kokusai Shin-Akasaka Building	Minato, Tokyo	11,800ml	81,200ml	46,100㎡	24/3	Sep. 1980
Sanno Park Tower	Chiyoda, Tokyo	15,000㎡	219,200㎡	123,600㎡	44/4	Jan. 2000
Toyosu Front	Koto, Tokyo	13,700㎡	107,000ന്	72,600m²	15/2	Aug. 2010



List of Properties


Name	Location	Site Area	Total Floor Area	Leasable Area	Floors(above ground / below ground)	Completion
Shinjuku Front Tower	Shinjuku, Tokyo	9,600m²	94,000m	58,000m²	35/2	May 2011
Shinjuku Eastside Square	Shinjuku, Tokyo	25,800m²	170,200㎡	120,500㎡	20/2	Apr. 2012
Toyosu Foresia	Koto, Tokyo	16,200㎡	101,500㎡	67,100㎡	16/2	Jul. 2014
Front Place Minami-Shinjuku	Shibuya, Tokyo	900m²	5,900㎡	4,100㎡	8/1	Sep. 2015
msb Tamachi(musubu Tamachi) (Tower S)	Minato, Tokyo	11,700㎡	138,300㎡	47,200㎡	31/2	May 2018
Link Square Shinjuku	Shibuya, Tokyo	4,100㎡	44,100㎡	27,700㎡	16/2	Aug. 2019
CO·MO·RE YOTSUYA (Comore Yotsuya)	Shinjuku, Tokyo	17,900㎡	139,700㎡	-	31/3(Office Wing)	Jan. 2020
Kita-Aoyama 2-chome Project	Minato, Tokyo	2,300㎡	22,900m²	-	20/2	Apr. 2020
Nationwide						
Hokkaido Building	Sapporo, Hokkaido	2,500m²	26,000m ²	18,600㎡	9/2	Dec. 1962
Hiroshima Park Building	Hiroshima, Hiroshima	1,600㎡	14,400m²	9,300㎡	12/1	Jun. 1989
Yokohama Landmark Tower	Yokohama, Kanagawa	38,100㎡	392,900㎡	219,800m²	70/4	Jul. 1993
Sendai Park Building	Sendai, Miyagi	2,700m²	19,700m²	11,900㎡	12/2	Aug. 1996
Grand Front Osaka North Building(Tower B, C)	Osaka, Osaka	22,700m ²	295,500m ²	24,700m ²	Tower B: 38/3 Tower C: 33/3	Feb. 2013
Grand Front Osaka South Building(Tower A)	Osaka, Osaka	10,600㎡	188,800m²	77,500㎡	38/3	Mar. 2013
Dai Nagoya Building	Nagoya, Aichi	9,200m ²	148,100m²	81,300㎡	34/4	Oct. 2015
Hirokoji Cross Tower(A) · Former The Bank of Nagoya Building(B)	Nagoya, Aichi	4,600m	A: 44,200㎡ B: 4,900㎡	34,200m ²	A: 21/1 B: 6/1	Feb. 2018



List of Properties

Name	Location	Site Area	Total Floor Area	Leasable Area	Floors(above ground / below ground)	Completion			
Major sublease buildings	Major sublease buildings								
Asahi Life Insurance Otemachi Building	Chiyoda, Tokyo	3,700m²	49,300㎡	28,400m²	29/4	Jul. 1971			
Palace Building	Chiyoda, Tokyo	10,400m²	66,900m²	43,700㎡	23/4	Jan. 2012			
JP Tower	Chiyoda, Tokyo	11,600m²	212,000m²	93,100m²	38/4	May 2012			
msb Tamachi (musubu Tamachi) (Tower N)	Minato, Tokyo	13,700㎡	152,800㎡	-	36/2	Jul. 2020			
Major subsidiaries' buildings									
Tokyo Kotsu Kaikan	Chiyoda, Tokyo	5,900㎡	65,100㎡	21,600m ^d	15/4	Jun. 1965			
Sunshine City	Toshima, Tokyo	54,700㎡*¹	427,700㎡*²	208,400m²	60/5	Oct. 1978			
Yurakucho Ekimae Building (Yurakucho ITOCiA)	Chiyoda, Tokyo	6,800m²	72,000㎡	18,400m²	21/4	Oct. 2007			

 $^{^{*1}}$ Excluding Higashi Ikebukuro Chuo Park *2 Excluding Prince Hotel and Bunka Kaikan



Independent Shopping Center

Major Properties



Lifestyle Property Business



Independent Shopping Center

List of Properties

Name	Location	Site Area	Total Floor Area	Store Floor Area	Number of Stores	Open
IMS	Fukuoka, Fukuoka	4,600㎡	44,900㎡	17,500㎡	140	Apr. 1989
Sky Building	Yokohama, Kanagawa	7,500㎡	97,500㎡	8,900m²	40	Sep. 1996
AQUA CITY ODAIBA	Minato, Tokyo	25,000m²	94,000m ²	42,500m ²	140	Apr. 2000
kurax	Sendai, Miyagi	1,000m ²	6,100m²	3,500m ²	15	Feb. 2005
Izumi Park Town Tapio	Sendai, Miyagi	26,600m²	49,000㎡	15,900㎡	85	Oct. 2008
Minami Sunamachi Shopping Center SUNAMO	Koto, Tokyo	24,300m²	92,900m ²	38,500㎡	100	Oct. 2008
maruyama class	Sapporo, Hokkaido	7,700㎡	28,900m²	14,100m²	85	Mar. 2009
Higashikurume Shopping Center QURUNE	Kurume, Tokyo	13,800㎡	20,200㎡	11,400m²	25	Nov. 2009
Saidaiji Green Terrace	Okayama, Okayama	25,800m²	19,600㎡	16,600㎡	5	Nov. 2011
MARK IS Shizuoka	Shizuoka, Shizuoka	26,000m²	118,000㎡	35,200㎡	130	Apr. 2013
MARK IS Minatomirai	Yokohama, Kanagawa	18,000㎡	114,200㎡	42,200㎡	190	Jun. 2013
Ponteporta Senju	Adachi, Tokyo	10,200㎡	30,700㎡	14,100㎡	45	Apr. 2014
M's CROSS Omotesando	Shibuya, Tokyo	300m²	1,400㎡	1,300m²	2	Sep. 2017
Corowa Koshien	Nishinomiya, Hyogo	15,900㎡	79,500㎡	29,500㎡	63	Apr. 2018
MARK IS Fukuoka Momochi	Fukuoka, Fukuoka	42,300㎡	125,000㎡	48,000㎡	163	Nov. 2018



PREMIUM OUTLET®

List of Properties





RINKU PREMIUM OUTLETS®

Sendai-Izumi куото јоуо Kobe-Sanda

GOTEMBA PREMIUM OUTLETS®

Name	Location	Site Area	Total Floor Area	Store Floor Area	Number of Stores	Schedule
GOTEMBA PREMIUM OUTLETS®	Gotemba, Shizuoka	422,300㎡*	69,200m [*] *	61,000m [*] *	290*	Open: Jul. 2000, Phase2 expansion: Jul. 2003, Phase3 expansion: Mar. 2008, Phase4 expansion: land development and Construction begins in Sep. 2016, Phase4 expansion: Apr. 2020
RINKU PREMIUM OUTLETS®	Izumisano, Osaka	132,200㎡*	63,800㎡*	49,600㎡*	260*	Open: Nov. 2000, Phase2 expansion: Mar. 2002, Phase3 expansion: Dec. 2004, Phase4 expansion: Jul. 2012, Phase5 expansion: Summer 2020
SANO PREMIUM OUTLETS®	Sano, Tochigi	174,600㎡	39,900㎡	37,300㎡	170	Open: Mar. 2003, Phase2 expansion: Jul. 2004, Phase3 expansion: Mar. 2006, Phase4 expansion: Jul. 2008
TOSU PREMIUM OUTLETS®	Tosu, Saga	134,200㎡	36,800m	31,800m	165	Open: Mar. 2004, Phase2 expansion: Dec. 2007, Phase3 expansion: Jul. 2011, Phase4 expansion: Nov. 2019
TOKI PREMIUM OUTLETS®	Toki, Gifu	284,600m²	41,300m	35,200㎡	180	Open: Mar. 2005, Phase2 expansion: Oct. 2006, Phase3 expansion: Jul. 2010, Phase4 expansion: Nov. 2014
KOBE-SANDA PREMIUM OUTLETS®	Kobe, Hyogo	316,800㎡	49,600m²	42,200m²	210	Open: Jul. 2007, Phase2 expansion: Dec. 2009, Phase3 expansion: Dec. 2012
SENDAI-IZUMI PREMIUM OUTLETS®	Sendai, Miyagi	43,700㎡	20,300m²	15,300㎡	80	Open: Oct. 2008
AMI PREMIUM OUTLETS®	Inashiki, Ibaraki	211,100㎡	34,800m²	30,700㎡	150	Open: Jul. 2009, Phase2 expansion in Dec. 2011
SHISUI PREMIUM OUTLETS®	Inba, Chiba	421,000m	47,300㎡	41,900m	210	Open: Apr. 2013, Phase2 expansion: Apr. 2015, Phase3 expansion: Construction begins in Oct. 2017, Phase3 expansion: Sep. 2018
FUKAYA HANAZONO PREMIUM OUTLETS® Project	Fukaya, Saitama	176,800m²	-	25,000m²	100~120	Open: Fall 2022
KYOTO JOYO PREMIUM OUTLETS® Project	Joyo, Kyoto	270,000㎡	-	-	-	Open: Spring 2024

*Planned figure after expansion



Logistics Facility Business

List of Properties









Tokyo Ryutsu Center Distribution B Building

Logicross Narashino

Logicross Nagoya Kasadera

Logicross Yokohama Kohoku

Name	Location	Site Area	Total Floor Area	Construction Start Date	Completion Date
Tokyo Ryutsu Center Distribution B Building	Ota, Tokyo	-	171,300㎡	-	Jun. 2017
Logicross Narashino	Narashino, Chiba	19,300m²	39,100㎡	-	Mar. 2018
Osaka Nishi-Yodogawa Logistics Center	Osaka, Osaka	18,100m²	38,300m²	Jul. 2017	Sep. 2018
Logicross Nagoya Kasadera	Nagoya, Aichi	33,200m²	80,600m²	Sep. 2017	Jan. 2019
LOGIPORT Kawasaki Bay	Kawasaki, Kanagawa	134,800m²	296,800m²	Dec. 2017	May 2019
Logicross Atsugi II	Atsugi, Kanagawa	17,300m²	34,700m²	Aug. 2018	Jul. 2019
Logicross Yokohama Kohoku	Atsugi, Kanagawa	8,000m²	16,000m ²	Jun. 2018	Jun. 2019
Saito Moegi Logistics Facility Project B District	Ibaraki, Osaka	15,800m²	31,700㎡	FY2020	FY2021
Saito Moegi Logistics Facility Project A District	Ibaraki, Osaka	51,000m²	125,300㎡	FY2020	FY2022
Logicross Ebina Project	Ebina, Kanagawa	30,100m²	62,200m ²	Oct. 2019	Nov. 2020
Logicross Hasuda Project	Hasuda, Saitama	49,600m²	79,100㎡	Jan. 2020	Mar. 2021
Logicross Kasukabe Project	Kasukabe, Saitama	19,000㎡	38,000㎡	Mar. 2020	Apr. 2021
Logicross Funabashi Project	Funabashi, Chiba	11,700㎡	23,600m ^d	Nov. 2020	Nov. 2021
Logicross Zama Project	Zama, Kanagawa	83,400m²	183,900㎡	Jan. 2022	Jun. 2023



Condominiums

Scheduled for delivery in FY2020



The Parkhouse Fukuoka Towers



The Parkhouse Shibuya Nanpeidai

Name	Location	Site Area	Total Units	Units Not Available For Sale	Scheduled Delivery
The Parkhouse Tsudanuma Maebara Garden	Funabashi, Chiba	10,200m²	178	-	Apr. 2019
GRACIA Tower Mitaka	Mitaka, Tokyo	2,900㎡	184	39	Apr. 2019
The Parkhouse Toyocho Suihinkaku	Koto, Tokyo	3,300 _m	117	-	May 2019
The Parkhouse Ashiyagawa	Ashiya, Hyogo	1,900㎡	30	9	Jun. 2019
The Parkhouse Sagami Ono	Sagamihara, Kanagawa	1,900㎡	136	-	Jun. 2019
The Parkhouse Nakameguro Ogawazaka	Meguro, Tokyo	1,300 _m	19	5	Sep. 2019
The Parkhouse Ebisu Minami	Shibuya, Tokyo	2,000㎡	56	4	Sep. 2019
The Parkhouse Bunkyo Sengoku 1-chome	Bunkyo, Tokyo	800m²	53	7	Sep. 2019
The Parkhouse Akasaka Tower Residence	Fukuoka, Fukuoka	2,100㎡	159	-	Sep. 2019
Brillia Ichibancho	Chiyoda, Tokyo	1,900㎡	106	24	Nov. 2019
The Parkhouse Shibuya Nanpeidai	Shibuya, Tokyo	3,300 _m	100	30	Jan. 2020
The Parkhouse Wakoshi	Wako, Saitama	5,800㎡	158	-	Jan. 2020
The Parkhouse Kobe Tower	Kobe, Hyogo	3,000㎡	352	-	Feb. 2020
The Parkhouse Oicos Kamakura Ofuna	Kamakura, Kanagawa	16,000 _m	401	-	Mar. 2020
The Parkhouse Fukuoka Towers WEST	Fukuoka, Fukuoka	6,700㎡	292	27	Mar. 2020
The Parkhouse Yoyogiuehara	Shibuya, Tokyo	2,700㎡	47	10	Mar. 2020
The Parkhouse Oicos Shin-urayasu	Urayasu, Chiba	5,200㎡	135	-	Mar. 2020
The Parkhouse Ebisu	Shibuya, Tokyo	1,400㎡	102	49	Mar. 2020
The Parkhouse Urawa Residence	Saitama, Saitama	1,800 _m	108	1	Mar. 2020
The Parkhouse Takanawa Fort	Minato, Tokyo	2,600㎡	43	3	Mar. 2020



Condominiums

Scheduled for delivery in FY2021



The Parkhouse Hon-Atsugi Tower



The Parkhouse Waseda

Name	Location	Site Area	Total Units	Units Not Available For Sale	Scheduled Delivery
The Parkhouse Momochi	Fukuoka, Fukuoka	9,400m	231	97	May 2020
The Parkhouse Omiya Kishikicho	Saitama, Saitama	1,400m	66	-	Jun. 2020
The Parkhouse Waseda	Shinjuku, Tokyo	2,700 _m	115	36	Jun. 2020
Tsudanuma The Tower	Narashino, Chiba	8,000m²	759	-	Jul. 2020
The Parkhouse Tenjin Imaizumi	Fukuoka, Fukuoka	1,300m	86	1	Aug. 2020
Hitoto Hiroshima The Tower	Hiroshima, Hiroshima	19,800 _m	665	-	Aug. 2020
The Parkhouse Urbans Shibuya	Shibuya, Tokyo	700m²	84	53	Aug. 2020
Crevia Tower Oimachi THE RESIDENCE	Shinagawa, Tokyo	1,300m²	138	29	Sep. 2020
Makuhari Bay Park Sky Grand Tower	Chiba, Chiba	18,900m²	826	-	Sep. 2020
The Parkhouse Hon-Atsugi Tower	Atsugi, Kanagawa	2,300m²	163	4	Sep. 2020
Senju The Tower	Adachi, Tokyo	3,400 _m	184	5	Sep. 2020
The Parkhouse Kawaguchi Honcho	Kawaguchi, Saitama	2,900㎡	162	3	Oct. 2020
The Parkhouse Nagoya Fushimi	Nagoya, Aichi	600m²	55	-	Oct. 2020
Leafia Tower Ebina Bliss Court	Ebina, Kanagawa	5,900 _m	302	17	Jan. 2021
Grand Mason Uemachidai Residence Tower	Osaka, Osaka	3,300㎡	287	-	Jan. 2021
The Parkhouse Mitaka Residence	Mitaka, Tokyo	900m²	74	17	Jan. 2021
The Parkhouse Kobe Sannomiya	Kobe, Hyogo	900m²	105	2	Feb. 2021
The Parkhouse Fukuoka Towers EAST	Fukuoka, Fukuoka	5,300㎡	292	5	Mar. 2021
The Gardens Tamagawa	Ota, Tokyo	13,900 _m	378	-	Mar. 2021
The Parkhouse Ichigaya	Shinjuku, Tokyo	1,200㎡	101	1	Mar. 2021



Condominiums

Large-scale Development Project & Condominium Reconstruction Project

Redevelopment Project · Large-scale Development Project

Scheduled Delivery	Location	Project Name	Total Units
FY2020	Mitaka, Tokyo	Gracia Tower Mitaka	184
FY2021	Shinagawa, Tokyo	Crevia Tower Oimachi THE RESIDENCE	136
FY2021	Narashino, Chiba	Tsudanuma The Tower	759
FY2021	Adachi, Tokyo	Senju The Tower	180
FY2021	Atsugi, Kanagawa	The Parkhouse Hon-Atsugi Tower	160
FY2021	Kawaguchi, Saitama	The Parkhouse Kawaguchi Honcho	162
FY2021	Chiba, Chiba	Makuhari Bay Park Sky Grand Tower	826
FY2021	Kagoshima, Kagoshima	Kagoshima city Chuocho19·20 Redevelopment	210
FY2022	Bunkyo, Tokyo	Park Court Bunkyo Koishikawa The Tower	580
FY2023	Chuo, Tokyo	HARUMI FLAG	4,100
FY2023 -	The Greater Tokyo Area	19 Street Area Redevelopment, Togoshi 5-chome. Minami-takasago Area Redevelopment, Urawa station Nishiguchi, etc.*1	Total 10,200*2
	Outside of the Greater Tokyo Area	C Street Area Redevelopment, Minatocho 3-chome, etc. *1	Total 2,900 ^{*2}

^{*1} There are approx. 20 ongoing projects scheduled for delivery in FY 2023 onward

Condominium Reconstruction Project

Scheduled Delivery	Location	Project Name	Total Units
FY2020	Shibuya, Tokyo	The Parkhouse Ebisu	102
FY2021	Shinjuku, Tokyo	The Parkhouse Waseda	115
FY2021	Fukuoka, Fukuoka	The Parkhouse Momochi	231
FY2022	Minato, Tokyo	The Parkhouse Mita Tower	111
FY2023 -	The Greater Tokyo Area		Total 1,300



Senju The Tower

^{*2} Total of several planned project



Rental Apartment

List of Properties



Parkhabio Akasaka Tower



The Parkhabio Kiba

Name	Location	Site Area	Total Units	Completion Date
Parkhabio Ebisu	Shibuya, Tokyo	700m²	109	Oct. 2013
Parkhabio Monzen Nakacho	Koto, Tokyo	900m²	129	Mar. 2014
Parkhabio Shibaura	Minato, Tokyo	700m²	84	Dec. 2014
Parkhabio Iidabashi	Chiyoda, Tokyo	500m²	113	Feb. 2015
Parkhabio Akasaka Tower	Minato, Tokyo	1,100㎡	212	Mar. 2015
Parkhabio Akihabara Est	Taito, Tokyo	400m²	54	Mar. 2015
The Parkhabio Ueno Okachimachi	Taito, Tokyo	500m ²	72	Aug. 2016
The Parkhabio Shinagawa Togoshi	Shinagawa, Tokyo	300m²	36	Nov. 2016
The Parkhabio Negishi 3-chome	Taito, Tokyo	500m²	45	Jul. 2017
The Parkhabio Yokohama Kannai	Yokohama, Kanagawa	500m²	85	Oct. 2017
The Parkhabio Sangen-jaya Terrace	Setagaya, Tokyo	900m²	56	Nov. 2017
The Parkhabio Nihonbashi Kodenmacho	Chuo, Tokyo	200m ²	44	Nov. 2017
The Parkhabio Asakusa Komagata	Taito, Tokyo	300m²	41	Dec. 2017
The Parkhabio Shinjuku	Shinjuku, Tokyo	2,200m²	219	Feb. 2018
The Parkhabio Nihonbashi Hakozakicho	Chuo, Tokyo	400m²	50	Feb. 2018
The Parkhabio Waseda	Shinjuku, Tokyo	900m²	99	Mar. 2018
The Parkhabio Sugamo	Toshima, Tokyo	1,700m ²	188	May 2018
The Parkhabio Ebisu Place	Shibuya, Tokyo	800m²	71	Sep. 2018
The Parkhabio Nishiyokohama	Yokohama, Kanagawa	400m²	81	Nov. 2018
The Parkhabio Meguro Fort	Meguro, Tokyo	500m²	27	Jan. 2019
The Parkhabio Kakinokizaka	Meguro, Tokyo	1,300m ²	49	Jan. 2019
The Parkhabio Kiba	Koto, Tokyo	1,700㎡	223	Feb. 2019

In addition to the listed above, there are approximately 20 projects under development

Residential Business



Overseas Residence

List of Properties



Vanke · Nantong



Life Ladprao Hype



Mastery

		I		
Name	Location	Site Area	Total Units	Completion Date
China				
Weifeng Dong Yue	Changchun	Approx. 130,000m	574	Dec. 2015
Zhuojin·Wandai(Parc Botanica)	Chengdu	Approx. 75,000m	3,452	2019 (Scheduled)
Weifeng · Dongyu	Changchun	Approx. 179,000m	To be determined	2020 (Scheduled)
Vanke · Nantong	Nantong	Approx. 98,000m	Approx. 1,100	2020 (Scheduled)
Haimen	Haimen	Approx. 91,000m	1,424	2021 (Scheduled)
Vanke•Wuxi	Wuxi	Approx. 81,800m	1,556	2020 (Scheduled)
Thailand				
aspire Sathorn-Thapra	Bangkok	Approx. 8,500m	1,218	Nov. 2016
Life Pinklao	Bangkok	Approx. 8,000m	803	Nov. 2017
Life Asoke	Bangkok	Approx. 10,700m	1,642	Apr. 2018
RHYTHM Ekkamai	Bangkok	Approx. 3,000m	326	Oct. 2018
Life Sukhumvit 62	Bangkok	Approx. 4,300m	438	Jan. 2020 (Scheduled)
Life one Wireless	Bangkok	Approx. 7,000m	1,344	Feb. 2020 (Scheduled)
Life Ladprao	Bangkok	Approx. 11,000m	1,615	Mar. 2020 (Scheduled)
Life Asoke-Rama9	Bangkok	Approx. 14,000m	2,248	Oct. 2020 (Scheduled)
Life Ladprao Valley	Bangkok	Approx. 9,000m	1,140	Aug. 2021 (Scheduled)
Life Asoke Hype	Bangkok	Approx. 8,100m	1,253	Jul. 2021 (Scheduled)
RHYTHM Ekkamai Estate	Bangkok	Approx. 3,500m	303	May 2021(Scheduled)
Malaysia				
Stonor 3	Kuala Lumpur	Approx. 5,900m	400	2019 (Scheduled)
The Gems	Selangor	Approx. 40,000m	676	To be determined
Vietnam				
Sora gardens II	Binh Duong Province	Approx. 7,900m	Approx. 560	2021 (Scheduled)
Australia				
Melbourne Quarter	Melbourne	Approx. 4,400m	719	2020 (Scheduled)
Mastery	Sydney	Approx. 16,900㎡	374	2021 (Scheduled)

International Business



North America

List of Properties

Name	Location	Main Use	Site Area(m)	Leasable Area(m)	Floors* / Units	Completion Date
1271 Avenue of the Americas	New York, New York	Office•Retail	8,950	195,000	48/3	Completion in 1959 Renovation completion in 2019
1221 Avenue of the Americas	New York, New York	Office · Retail	10,000	244,000	51/5	1972
		Office for sale			13/1	
Flushing Commons(Phase 1)	New York, New York	Residence	11,000	-	148	2017
		Retail			17/1	
Rockefeller Group Logistics Center(5 Bldg.)	Piscataway, New Jersey	Logistics	1,692,000	191,000	-	2019
Boro Tower	Tysons, Virginia	Office · Retail	16,700	41,000	20/4	Jan. 2019
Liv North Valley	Phoenix, Arizona	Rental Apartment	100,000	30,000	385	Apr. 2019
Liv Goodyear	Goodyear, Arizona	Rental Apartment	67,000	27,000	326	Dec. 2018
Tri City Industrial Complex	San Bernardino, California	Logistics	76,000	39,500	-	Sep. 2018
Optimus Logistics Center (2 Bldg.)	Perris, California	Logistics	277,000	134,000	-	Sep. 2018

^{*} Floors(above ground / below ground)

NORTH AMERICA



- ★ Mitsubishi Estate Group office and its project locations
- Major Project Locations



Flushing Commons



Boro Tower



Optimus Logistics Center



1221 Avenue of the Americas



1271 Avenue of the Americas

International Business

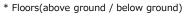


Europe

List of Properties

Name	Location	Main Use	Site Area(m) Le	easable Area(㎡)	Floors*	Completion Date
Clive House	London, UK	Office	1,800	8,000	8/1	1930's Renovated in 2003
145 Leadenhall Street	London, UK	Office · Retail	-	1,500	9/1	1950
1 Victoria Street	London, UK	Office	7,900	31,200	9/3	1960's
(Tentative Name) 8 Bishopsgate	London, UK	Office · Retail	3,460	53,000	51/3	2022
Warwick Court	London, UK	Office · Retail	3,300	18,300	8/2	2003
Central Saint Giles	London, UK	Office · Retail	7,900	38,800	11/2	2010
8 Finsbury Circus	London, UK	Office · Retail	2,200	15,900	9/2	2016
245 Hammersmith Road	London, UK	Office · Retail	5,000	24,000	12/1	2019
46 Rue La Boétie	Paris, France	Office	580	2,400	9	1964 Renovated in 2008
Feringastrasse 10-12	Munich, Germany	Office	12,000	22,000	5/2	2003







(Tentative Name) 8 Bishopsgate



Central Saint Giles



8 Finsbury Circus



46 Rue La Boétie

- ★ Mitsubishi Estate Group office and its project locations
- Major Project Locations



Feringastrasse 10-12

International Business



Asia / Oceania

List of Properties

Name	Location	Main Use	Site Area(m)	Leasable Area(m)	Floors / Units	Completion Date
Residential Development Project in Shanghai	Shanghai City, China	Residence · Retail	85,000	-	1,400	Dec. 2017
Logistics Development Project in Beijing(5 Bldg.)	Beijing City, China	Logistics	107,200	-	-	2018
Township Development Project in Chengdu	Chengdu City, China	Residence · Retail	75,000	-	3,400	2019
Mixed Use Development in Hangzhou	Hangzhou, China	Office	13,900	-	22	2021
Phase 3 of Singapore-Hangzhou Science & Technology Park	Hangzhou, China	Office	52,500	-	-	2020
Taiwan Nangang Development Project(4 Bldg.)	Taipei City, Taiwan	Office·Hotel · Retail	67,000	200,000* ¹	-	Grand Open in Dec. 2015
One City Centre	Bangkok, Thailand	Office · Retail	9,700	-	61	2022
Savya Financial Center North Tower	Manila, Philippines	Office · Retail	6,000*2	-	14	2021
Yoma Central(4 Bldg.)	Yangon, Myanmar	Office · Residence · Hotel · Serviced Apartment · Retail	40,000	-	-	2021
Riverbank Place	Ho Chi Minh, Vietnam	Office	3,200	9,900	25	Dec. 2014
CapitaSpring	Singapore	Office · Serviced Apartment · Retail	6,100	93,400* ³	51	2021
Daswin Project	Jakarta, Indonesia	Office	16,000	75,000	41	2021
Melbourne Quarter East Tower	Melbourne, Australia	Residence	4,400	-	719	2020
Circular Quay Tower	Sydney, Australia	Office · Retail	4,600	-	-	2021





^{*2} Total Site Area





Mixed Use Development in Hangzhou



Daswin Project




Yoma Central



Circular Quay Tower



- ★ Mitsubishi Estate Group office and its project locations
- Major Project Locations



Hotel Business

List of Properties



The Royal Park Hotel Iconic Osaka Midosuji



(Tentative Name) The Royal Park Hotel Kyoto Umekoji

Hotel Management Business

Name	Location	Number of Rooms	Open
Royal Park Hotel	Chuo, Tokyo	419	Jun. 1989
Yokohama Royal Park Hotel	Yokohama, Kanagawa	603	Sep. 1993
Sendai Royal Park Hotel	Sendai, Miyagi	110	Apr. 1995
The Royal Park Hotel Tokyo Shiodome	Minato, Tokyo	490	Jul. 2003
Marunouchi Hotel	Chiyoda, Tokyo	205	Oct.2004
The Royal Park Hotel Kyoto Sanjo	Kyoto, Kyoto	172	Jul. 2011
The Royal Park Hotel Fukuoka	Fukuoka, Fukuoka	174	Oct. 2011
The Royal Park Canvas Nagoya	Nagoya, Aichi	153	Nov. 2013
The Royal Park Hotel Tokyo Haneda	Ota, Tokyo	313	Sep. 2014
The Royal Park Hotel Kyoto Shijo	Kyoto, Kyoto	127	Apr. 2018
The Royal Park Hotel Hiroshima Riverside	Hiroshima, Hiroshima	127	Oct. 2018
The Royal Park Canvas Ginza 8	Chuo, Tokyo	121	Mar. 2019
The Royal Park Canvas Osaka Kitahama	Osaka, Osaka	238	Jun. 2019
The Royal Park Hotel Osaka Iconic Midosuji	Osaka, Osaka	352	Mar. 2020
(Tentative Name) The Royal Park Hotel Kyoto Umekoji	Kyoto, Kyoto	250	Fall 2020
(Tentative Name) The Royal Park Canvas Kobe Sannomiya	Kobe, Hyogo	170	Beginning of 2021
(Tentative Name) The Royal Park Canvas Kyoto Nijo	Kyoto, Kyoto	180	Winter 2020
(Tentative Name) The Royal Park Hotel Kyoto Karasumaoike	Kyoto, Kyoto	200	Spring 2022
Ginza 6-chome Hotel Project	Chuo, Tokyo	160	Fall 2022
Nagoya Sakae Hotel Project	Nagoya, Aichi	250	FY2024

Hotel Development Business

Name	Location	Number of Rooms	Construction Begins	Open
The Royal Park Hotel Kyoto Shijo	Kyoto, Kyoto	127	-	Apr. 2018
The B Asakusa	Taito, Tokyo	166	Mar. 2017	Oct. 2018
(Tentative Name) The Royal Park Hotel Kyoto Umekoji	Kyoto, Kyoto	250	-	Fall 2020



Airport Projects

List of Projects

Airport Administration Projects (Operated as Concession)

Project	Owning Entity	Operating Entity	Project Description	Consortium Corporations	Start Date	Management Period	Target Number of Passengers
Takamatsu Airport	National Gov.	Takamatsu Airport Co, Ltd.	Manage the whole airport	Mitsubishi Estate, Taisei Corporation, Pacific Consultants, etc.	Apr. 2018	15 years (Max. 50)	3.07 Million (6 Domestic & 7 International Routes) (FY2032)
Fujisan Shizuoka Airport	Shizuoka Prefecture	Fujisan Shizuoka Airport Co, Ltd.	Manage the whole airport	Mitsubishi Estate, Tokyu Corporation, etc.	Apr. 2019	20 years (Max. 40)	1.35 Million (9 Domestic & 8 International Routes) (FY2038)
7 Airports in Hokkaido	National Gov., Hokkaido, Asahikawa City, Obihiro City	Hokkaido Airports Co.,Ltd.	Manage the whole airport	Mitsubishi Estate, Hokkaido Airport, Tokyu Corporation, Development Bank of Japan, etc.	Jun. 2020 onward, sequentially	30 years	45.84 Million (142 Routes) (FY2049)

Airport Facilities Maintenance, Management and Private Jet Reception Projects

<u></u>							
Project	Owning Entity	Operating Entity	Project Description	Consortium Corporations	Terminal Opening	Target Number of Passengers	
Shimojishima Airport	Okinawa Prefecture	Shimojishima Airport Management Co, Ltd.	Terminals Construction and Management *Runways and other facilities are managed by Okinawa Prefecture	Mitsubishi Estate, Sojitsu, Kokubagumi	Mar. 2019	0.57 Million (FY2025)	



Future Image of Takamatsu Airport



Future Image of Fujisan Shizuoka Airport



Shimojishima Airport(Terminal)

Contact Information

Investor Relations Office, Corporate Communications Department Mitsubishi Estate Co., LTD.

+81-3-3287-5200

https://www.mec.co.jp/

<Disclaimer>

Regarding information on the properties of this material, it is based on judgment obtained from information available at the presentation date of this material.

Please be aware that actual information can result in different results depending on various factors.