

Experience and Track Record in Marunouchi

1890

1900

1910

1920

1940

1960


1970

1980

1990

2016

2018





Purchase of Marunouchi Land and Vision of a Major Business Center 1950





The history of Tokyo's Marunouchi area began in 1890 when Yanosuke Iwasaki purchased the area at the request of the Meiji government of Japan.

At the time, the area was an expanse of flat, grassy fields that became known as Mitsubishigahara, or Mitsubishi Fields. Iwasaki's reasoning behind this acquisition was his belief that for Japan to become a modern nation, the country needed a business center such as that of New York or London. The purchase price was ¥1.28 million, about three times Tokyo's annual budget at the time—a massive sum that speaks to the boldness and inspiration of Iwasaki's decision.

1890s - 1950s
First Phase of Development

Dawning of a Full-Scale Business Center Development The construction of the area's first modern office Building, Mitsubishi Ichigokan, was completed in 1894. Soon after, three-story redbrick office Buildings began springing up, resulting in the area becoming known as the "London Block."

Following the opening of Tokyo Station in 1914, the area was further developed as a business center. American-style large reinforced concrete Buildings lined the streets. Along with the more functional look, the area was renamed the "New York Block."

1960s - 1980s

Second Phase of Development

An Abundance of Large Capacity
Office Buildings Reflecting a
Period of Rapid Economic Growth

As Japan entered an era of heightened economic growth, there was a sharp increase in demand for office space. Through the Marunouchi remodeling plan that began in 1959, the area was rebuilt with large-scale office buildings, providing a considerable supply of highly integrated office space. Sixteen such buildings were constructed, increasing the total available floor space by more than five times. In addition, Naka-dori Avenue, stretching from north to south through the Marunouchi area, was widened from 13 meters to 21 meters.

The 1980s marked the appearance of high-rise buildings more than 100 meters tall in the area. However, even amid this changing skyline, the Marunouchi area remained a business center with beautiful scenic views of the waters and green woods of the Imperial Palace.

In 1998, Mitsubishi Estate began to redevelop the area around Tokyo Station in the first stage of its Marunouchi Redevelopment Project. Based on the concept of "Pursuing diverse and multifunctional urban development," the project aimed to create a landscape that would give a new image to the area, which had up until then been purely a business area. Starting with the completion of the Marunouchi Building in 2002, Mitsubishi Estate rebuilt six buildings in line with the new concept. Moreover, we widened the sidewalks of Naka-dori Avenue from six meters to seven meters, began holding seasonal events, and took other measures to transform the

area into a space with a vibrant and bustling atmosphere.

From 2008, the focus shifted to make the Marunouchi Redevelopment Project broader and more comprehensive in its second stage. Redevelopment began with the construction of the Marunouchi Park Building and Mitsubishi Ichigokan. By spreading the vibrant and bustling atmosphere of Marunouchi to Otemachi and Yurakucho, and establishing a financial business center and a greater amenity infrastructure the project strengthened the international competitiveness of the area. Through the addition of a museum and other art and cultural facilities as well as the pursuit of eco-friendly development, Mitsubishi Estate has aimed to give the area a fresh appeal based on a new sense of values.

1998 1998 - 20072000 Third Phase of **Development** 2002 (First Stage of the Marunouchi Redevelopment Project) 2004 Turning Marunouchi into a Vibrant and Bustling Area 2006 2008 2008 - Present Day 2010 Third Phase of 2012 **Development** (Second Stage of 2014 the Marunouchi Redevelopment Project)

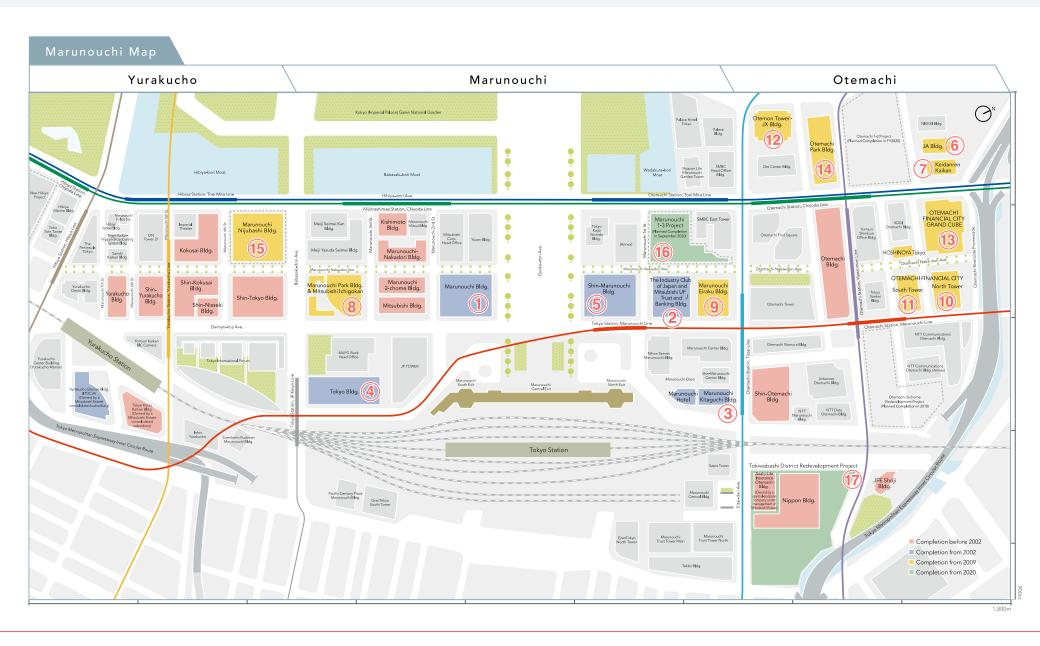
MITSUBISHI ESTATE CO., LTD. 1

Focus Shifted to Make the Marunouchi

Redevelopment Project Broader and

More Comprehensive





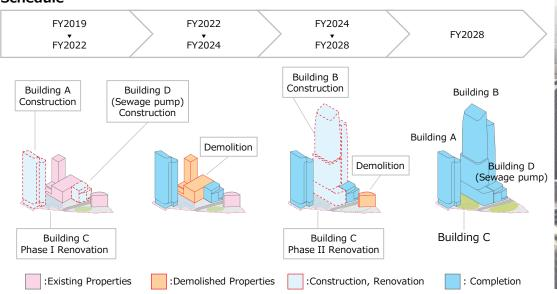


Marunouchi

Tokyo Tokiwabashi Project

	Building A	Building B	Building C	Building D			
Name	,	Tokyo Tokiwa	abashi Project				
Location		Chiyoda	ı, Tokyo				
Site Area	31,400㎡						
Total Floor Area	146,000㎡	490,000㎡	20,000m ²	30,000㎡			
Floor Area Ratio	1,760%						
Floors(above ground / below ground) Height	40/5 212m	61/5 390m	1/4	9/3 65m			
Construction Begins	Jan. 2018	FY2024	Jan. 2018	Apr. 2017			
Expected Completion	Apr. 2021	FY2028	FY2028	Mar. 2022			
Map Number	0						

Schedule





©Mitsubishi Jisho Sekkei Inc.



Marunouchi


The Latest Projects



Name	Marunouchi Nijubashi Building
Location	Chiyoda, Tokyo
Site Area	9,900㎡
Total Floor Area	173,000㎡
Floor Area Ratio	1,500%
Floors(above ground / below ground)	30/4
Construction Began	Nov. 2015
Expected Completion	Oct. 2018
Map Number	•



Name	Marunouchi 1-3 Project
Location	Chiyoda, Tokyo
Site Area	11,200㎡
Total Floor Area	181,000㎡
Floor Area Ratio	1,300%
Floors(above ground / below ground)	Tower Wing: 29/4 Annex Wing: 10/4
Construction Began	Jan. 2018
Expected Completion	Sep. 2020
Map Number	6



Marunouchi

Redevelopment Buildings












Name	Marunouchi Building	The Industry Club of Japan • Mitsubishi UFJ Trust and Banking Building	Marunouchi Kitaguchi Building (Marunouchi Oazo)	Tokyo Building	Shin-Marunouchi Building
Location	Chiyoda, Tokyo	Chiyoda, Tokyo	Chiyoda, Tokyo	Chiyoda, Tokyo	Chiyoda, Tokyo
Site Area	10,000㎡	8,100ml	23,800㎡ (Entire Marunouchi Oazo)	8,100㎡	10,000㎡
Total Floor Area	159,800㎡	109,900㎡	65,600m ²	149,300㎡	195,400㎡
Floor Area Ratio	1,437%	1,234%	1,272%	1,700%	1,760%
Leasable Area	76,200㎡	40,200㎡	53,600㎡	83,400m ²	103,500㎡
Floors(above ground / below ground)	37/4	30/4	29/4	33/4	38/4
Completion	Aug. 2002	Feb. 2003	Aug. 2004	Oct. 2005	Apr. 2007
Map Number	1	2	3	•	(5)



Marunouchi

Redevelopment Buildings














Name	14 Duilding	Keidanren Kaikan	Marunaushi Dark Building	Marunouchi Eiraku Building	OTEMACHI FIN	NANCIAL CITY
Name	JA Building	Keidailieli Kaikail	Marunouchi Park Building	Marunouchi Erraku Bullumg	North Tower	South Tower
Location	Chiyoda, Tokyo	Chiyoda, Tokyo	Chiyoda, Tokyo	Chiyoda, Tokyo	Chiyoda, Tokyo	Chiyoda, Tokyo
Site Area	13,4	00m²	12,000㎡	8,000㎡	14,100m²	
Total Floor Area		000ൻ likkei, JA, and Keidanren)	195,600㎡	139,700㎡	109,600㎡	133,200㎡
Floor Area Ratio	1,59 for total of 3 buildings (N	90% likkei, JA, and Keidanren)	1,565%	1,593%	1,57	'0%
Leasable Area	33,100㎡	15,400㎡	117,400㎡	49,600㎡	27,200㎡	59,100㎡
Floors (above ground / below ground)	37/3	23/4	34/4	27/4	31/4	35/4
Completion	Apr. 2009	Apr. 2009	Apr. 2009	Jan. 2012	Oct. 2012	Oct. 2012
Map Number	6	7	8	9	100	(1)



Marunouchi


Redevelopment Buildings







Name	Otemon Tower•JX Building	OTEMACHI FINANCIAL CITY GRAND CUBE	Otemachi Park Building
Location	Chiyoda, Tokyo	Chiyoda, Tokyo	Chiyoda, Tokyo
Site Area	6,900m²	9,800m²	9,300㎡
Total Floor Area	107,600㎡	193,600㎡	151,700㎡
Floor Area Ratio	1,400%	1,650%	1,400%
Leasable Area	44,500m²	131,400㎡	83,000㎡
Floors (above ground / below ground)	22/5	31/4	29/5
Completion	Nov. 2015	Apr. 2016	Jan. 2017
Map Number	0	(3)	(4)



Tokyo

The Latest Projects(Outside of Marunouchi)










Name	msb Tamachi(musubu Tamachi)	Shinjuku Station South Project	Yotsuya Station Area Redevelopment Project	Kita Aoyama 2-chome Project
Location	Minato, Tokyo	Shibuya, Tokyo	Shinjuku, Tokyo	Minato, Tokyo
Site Area	11,700㎡	4,100m²	17,900㎡	2,300m ²
Total Floor Area	Tower S: 138,300㎡ Hotel: 11,000㎡	44,100㎡	139,700㎡	22,900m²
Floors (above ground / below ground)	Tower S: 31/2 Hotel: 9/2	16/2	31/3 (Office Wing)	20/2
Construction Began	-	Jun. 2017	Sep. 2016	Dec. 2017
Expected Completion	May 2018 (Tower S∙Hotel)	Aug. 2019	Jan. 2020	Apr. 2020



Nationwide

Major Properties










Name Yokoham	Yokohama Landmark Tower	Dai Nagoya Building	Hirokoji Cross Tower(A)·Former The	Grand Front Osaka		
Name	TOKOHAMA LANGHAIK TOWEI	Dai Nagoya Bullullig	Bank of Nagoya Building(B)	South Building(Tower A)	North Building(Tower B, C)	
Location	Yokohama, Kanagawa	Nagoya, Aichi	Nagoya, Aichi	Osaka, Osaka	Osaka, Osaka	
Site Area	38,100㎡	9,200㎡	4,600m²	10,600㎡	22,700m ²	
Total Floor Area	392,900㎡	148,100㎡	A: 44,200㎡ B: 4,900㎡	188,800m²	295,500㎡	
Leasable Area	219,800㎡	81,300m ^d	32,700㎡	77,500㎡	24,700㎡	
Floors (above ground / below ground)	70/4	34/4	A: 21/1 B: 6/1	38/3	Tower B: 38/3 Tower C: 33/3	
Completion	Jul. 1993	Oct. 2015	Feb. 2018	Mar. 2013	Feb. 2013	



List of Properties

Name	Location	Site Area	Total Floor Area	Leasable Area	Floors(above ground / below ground)	Completion
Marunouchi Area						
Otemachi Building	Chiyoda, Tokyo	10,500m²	111,300㎡	75,000m²	9/3	Apr. 1958
Shin-Otemachi Building	Chiyoda, Tokyo	8,500m²	88,800m²	62,000m ²	10/3	Dec. 1958
Nippon Building	Chiyoda, Tokyo	16,500m²	120,500㎡	49,600㎡	14/4	Jul. 1962
Marunouchi Nakadori Building	Chiyoda, Tokyo	4,500m²	46,100m²	29,600㎡	10/4	Jan. 1963
Shin-Tokyo Building	Chiyoda, Tokyo	9,800m²	106,000m²	73,700㎡	9/4	Jun. 1963
Marunouchi 2-chomeBuilding	Chiyoda, Tokyo	3,700㎡	46,000m²	31,700㎡	10/4	Jul. 1964
Shin-Kokusai Building	Chiyoda, Tokyo	7,000㎡	77,500㎡	41,400㎡	9/4	Sep. 1965
Yurakucho Building	Chiyoda, Tokyo	3,600m²	42,200m²	23,300㎡	11/5	May 1966
Kokusai Building	Chiyoda, Tokyo	5,600m²	76,900m²	42,200㎡	9/6	Sep. 1966
Shin-Yurakucho Building	Chiyoda, Tokyo	7,200㎡	83,700m²	49,500㎡	14/4	Jan. 1967
JFE Shoji Building	Chiyoda, Tokyo	1,500㎡	14,300m²	10,500㎡	13/3	Feb. 1972
Mitsubishi Building	Chiyoda, Tokyo	5,700㎡	60,400m²	38,100㎡	15/4	Mar. 1973
Kishimoto Building	Chiyoda, Tokyo	3,200㎡	34,000㎡	8,700m²	11/2	Jul. 1980
Shin-Nisseki Building	Chiyoda, Tokyo	2,500m²	26,600m²	5,300㎡	11/2	Jul. 1981
Hibiya Kokusai Building	Chiyoda, Tokyo	10,400m²	128,400m²	70,900㎡	31/5	Oct. 1981
Marunouchi Building	Chiyoda, Tokyo	10,000m²	159,800㎡	76,200㎡	37/4	Aug. 2002
The Industry Club of Japan Mitsubishi UFJ Trust and Banking Building	Chiyoda, Tokyo	8,100m²	109,900㎡	40,200m	30/4	Feb. 2003
Marunouchi Kitaguchi Building (Marunouchi Oazo)	Chiyoda, Tokyo	23,800㎡ (Entire Marunouchi Oazo)	65,600m ²	53,600m²	29/4	Aug. 2004
Tokyo Building	Chiyoda, Tokyo	8,100m²	149,300㎡	83,400m²	33/4	Oct. 2005
Shin-Marunouchi Building	Chiyoda, Tokyo	10,000㎡	195,400㎡	103,500m ²	38/4	Apr. 2007



List of Properties

Name	Location	Site Area	Total Floor Area	Leasable Area	Floors(above ground / below ground)	Completion
JA Building	Chiyoda, Tokyo	13,400m ²	236,000m ² for total of 3 buildings	33,100㎡	37/3	Apr. 2009
Keidanren Kaikan	Chiyoda, Tokyo	13,400111	(Nikkei, JA, and Keidanren)	15,400㎡	23/4	Apr. 2009
Marunouchi Park Building	Chiyoda, Tokyo	12,000m ²	195,600㎡	117,400㎡	34/4	Apr. 2009
Marunouchi Eiraku Building	Chiyoda, Tokyo	8,000m²	139,700㎡	49,600㎡	27/4	Jan. 2012
OTEMACHI FINANCIAL CITY North Tower	Chiyoda, Tokyo	14 100 m²	109,600㎡	27,200㎡	31/4	Oct. 2012
OTEMACHI FINANCIAL CITY South Tower	Chiyoda, Tokyo	14,100m ²	133,200㎡	59,100㎡	35/4	Oct. 2012
Otemon Tower•JX Building	Chiyoda, Tokyo	6,900m ²	107,600㎡	44,500㎡	22/5	Nov. 2015
OTEMACHI FINANCIAL CITY GRAND CUBE	Chiyoda, Tokyo	9,800m ²	193,600㎡	131,400㎡	31/4	Apr. 2016
Otemachi Park Building	Chiyoda, Tokyo	9,300m ²	151,700㎡	83,000m²	29/5	Jan. 2017
Marunouchi Nijubashi Building	Chiyoda, Tokyo	9,900m²	173,000㎡	-	30/4	Oct. 2018
Marunouchi 1-3 Project	Chiyoda, Tokyo	11,200m²	181,000㎡	-	Tower Wing: 29/4 Annex Wing: 10/4	Sep. 2020
Tokyo Tokiwabashi Project	Chiyoda, Tokyo	31,400ml	Building A: 146,000m Building B: 490,000m Building C: 20,000m Building D: 30,000m	-	Building A: 40/5 Building B: 61/5 Building C: 1/4 Building D: 9/3	Building A: Apr. 2021 Building B: FY2028 Building C: FY2028 Building D: Mar. 2022
Tokyo (Outside of Marunouchi)						
Mitsubishi Chemical Nihonbashi Building	Chuo, Tokyo	1,700m²	18,800m²	11,600㎡	9/3	Sep. 1965
Mita Kokusai Building	Minato, Tokyo	20,800m²	111,700㎡	77,100㎡	26/3	Jun. 1975
Shin-Aoyama Building	Minato, Tokyo	10,200m ²	101,600㎡	60,000㎡	23/4	Oct. 1978
Kokusai Shin-Akasaka Building	Minato, Tokyo	11,800㎡	81,200㎡	46,100㎡	24/3	Sep. 1980
Sanno Park Tower	Chiyoda, Tokyo	15,000㎡	219,200㎡	123,600㎡	44/4	Jan. 2000
Toyosu Front	Koto, Tokyo	13,700m²	107,000㎡	72,600㎡	15/2	Aug. 2010



List of Properties

Name	Location	Site Area	Total Floor Area	Leasable Area	Floors(above ground / below ground)	Completion
Shinjuku Front Tower	Shinjuku, Tokyo	9,600m²	94,000㎡	49,300㎡	35/2	May 2011
Shinjuku Eastside Square	Shinjuku, Tokyo	25,800m²	170,200㎡	120,500㎡	20/2	Apr. 2012
Toyosu Foresia	Koto, Tokyo	16,200㎡	101,500㎡	67,100㎡	16/2	Jul. 2014
Front Place Minami-Shinjuku	Shibuya, Tokyo	900m²	5,900㎡	4,100㎡	8/1	Sep. 2015
msb Tamachi(musubu Tamachi)	Minato, Tokyo	11,700ml	Tower S: 138,300㎡ Hotel: 11,000㎡	76,000m	Tower S: 31/2 Hotel: 9/2	May 2018 (Tower S·Hotel)
Shinjuku Station South Project	Shibuya, Tokyo	4,100㎡	44,100㎡	-	16/2	Aug. 2019
Yotsuya Station Area Redevelopment Project	Shinjuku, Tokyo	17,900㎡	139,700㎡	-	31/3(Office Wing)	Jan. 2020
Kita-Aoyama 2-chome Project	Minato, Tokyo	2,300m²	22,900m²	-	20/2	Apr. 2020
Nationwide						
Hokkaido Building	Sapporo, Hokkaido	2,500m ²	26,000m²	18,600㎡	9/2	Dec. 1962
Hiroshima Park Building	Hiroshima, Hiroshima	1,600m ²	14,400m²	9,300m²	12/1	Jun. 1989
Yokohama Landmark Tower	Yokohama, Kanagawa	38,100㎡	392,900㎡	219,800㎡	70/4	Jul. 1993
Sendai Park Building	Sendai, Miyagi	2,700m ²	19,700㎡	11,900㎡	12/2	Aug. 1996
Grand Front Osaka North Building(Tower B, C)	Osaka, Osaka	22,700m²	295,500㎡	24,700m²	Tower B: 38/3 Tower C: 33/3	Feb. 2013
Grand Front Osaka South Building(Tower A)	Osaka, Osaka	10,600㎡	188,800㎡	77,500㎡	38/3	Mar. 2013
Dai Nagoya Building	Nagoya, Aichi	9,200m²	148,100㎡	81,300m ²	34/4	Oct. 2015
Hirokoji Cross Tower(A)· Former The Bank of Nagoya Building(B)	Nagoya, Aichi	4,600m	A: 44,200㎡ B: 4,900㎡	32,700m ²	A: 21/1 B: 6/1	Feb. 2018
Major sublease buildings						
Asahi Life Insurance Otemachi Building	Chiyoda, Tokyo	3,700㎡	49,300㎡	28,400m ²	29/4	Jul. 1971
Palace Building	Chiyoda, Tokyo	10,400m²	66,900m²	43,700㎡	23/4	Jan. 2012
JP Tower	Chiyoda, Tokyo	11,600m ²	212,000㎡	93,100㎡	38/4	May 2012



List of Properties

Name	Location	Site Area	Total Floor Area	Leasable Area	Floors(above ground / below ground)	Completion	
Major subsidiaries' buildings							
Tokyo Kotsu Kaikan	Chiyoda, Tokyo	5,900㎡	65,100㎡	21,600㎡	15/4	Jun. 1965	
Sunshine City	Toshima, Tokyo	54,700m [*] 1	427,700㎡*2	207,100㎡	60/5	Oct. 1978	
Yurakucho Ekimae Building (Yurakucho ITOCiA)	Chiyoda, Tokyo	6,800m²	72,000㎡	18,400m²	21/4	Oct. 2007	



Independent Shopping Center

Major Properties



Lifestyle Property Business



Independent Shopping Center

List of Properties

Name	Location	Site Area	Total Floor Area	Store Floor Area	Number of Stores	Open
IMS	Fukuoka, Fukuoka	4,600m ²	44,900m²	17,500㎡	140	Apr. 1989
Sky Building	Yokohama, Kanagawa	7,500m ²	97,500m ²	8,900m ²	40	Sep. 1996
AQUA CITY ODAIBA	Minato, Tokyo	25,000m ²	94,000m ²	42,500m ²	140	Apr. 2000
kurax	Sendai, Miyagi	1,000m ²	6,100m²	3,500m²	15	Feb. 2005
Izumi Park Town Tapio	Sendai, Miyagi	26,600m ²	49,000㎡	15,900㎡	85	Oct. 2008
Minami Sunamachi Shopping Center SUNAMO	Koto, Tokyo	24,300m ²	92,900m ²	38,500m ²	100	Oct. 2008
maruyama class	Sapporo, Hokkaido	7,700m²	28,900m²	14,100m ²	85	Mar. 2009
Higashikurume Shopping Center QURUNE	Kurume, Tokyo	13,800m²	20,200㎡	11,400m²	25	Nov. 2009
Saidaiji Green Terrace	Okayama, Okayama	25,800m²	19,600㎡	16,600㎡	5	Nov. 2011
MARK IS Shizuoka	Shizuoka, Shizuoka	26,000m ²	118,000㎡	35,200㎡	130	Apr. 2013
MARK IS Minatomirai	Yokohama, Kanagawa	18,000m²	114,200㎡	42,200㎡	190	Jun. 2013
Ponteporta Senju	Adachi, Tokyo	10,200㎡	30,700㎡	14,100㎡	45	Apr. 2014
M's CROSS Omotesando	Shibuya, Tokyo	270m²	1,400㎡	1,300㎡	2	Sep. 2017
Corowa Koshien	Nishinomiya, Hyogo	15,900㎡	79,500㎡	29,600m²	60	Apr. 2018
MARK IS Fukuoka Momochi	Fukuoka, Fukuoka	42,300m²	125,000㎡	48,000㎡	163	Nov. 2018

Lifestyle Property Business



PREMIUM OUTLET®

List of Properties





Sendai-Izumi куото јоуо HANAZONO Sano Kobe-Sanda Toki

GOTEMBA PREMIUM OUTLETS®

RINKU PREMIUM OUTLETS®

Name	Location	Site Area	Total Floor Area	Store Floor Area	Number of Stores	Schedule
GOTEMBA PREMIUM OUTLETS®	Gotemba, Shizuoka	422,300㎡*	69,200㎡*	60,000m [*] *	300*	Open: Jul. 2000, Phase2 expansion: Jul. 2003, Phase3 expansion: Mar. 2008, Phase4 expansion: land development and Construction begins in Sep. 2016, Phase4 expansion: Spring 2020
RINKU PREMIUM OUTLETS®	Izumisano, Osaka	86,500m	49,900㎡	39,400㎡	210	Open: Nov. 2000, Phase2 expansion: Mar. 2002, Phase3 expansion: Dec. 2004, Phase4 expansion: Jul. 2012
SANO PREMIUM OUTLETS®	Sano, Tochigi	174,600㎡	39,900㎡	37,300㎡	170	Open: Mar. 2003, Phase2 expansion: Jul. 2004, Phase3 expansion: Mar. 2006, Phase4 expansion: Jul. 2008
TOSU PREMIUM OUTLETS®	Tosu, Saga	134,200㎡	36,800㎡*	31,800㎡*	165*	Open: Mar. 2004, Phase2 expansion: Dec. 2007, Phase3 expansion: Jul. 2011, Phase4 expansion: Fall 2019
TOKI PREMIUM OUTLETS®	Toki, Gifu	284,600m ²	41,300m	35,200㎡	180	Open: Mar. 2005, Phase2 expansion: Oct. 2006, Phase3 expansion: Jul. 2010, Phase4 expansion: Nov. 2014
KOBE-SANDA PREMIUM OUTLETS®	Kobe, Hyogo	316,800㎡	49,600㎡	42,200㎡	210	Open: Jul. 2007, Phase2 expansion: Dec. 2009, Phase3 expansion: Dec. 2012
SENDAI-IZUMI PREMIUM OUTLETS®	Sendai, Miyagi	43,700m²	20,300m²	15,300m²	80	Open: Oct. 2008
AMI PREMIUM OUTLETS®	Inashiki, Ibaragi	211,100m ²	34,800m²	30,700㎡	150	Open: Jul. 2009, Phase2 expansion in Dec. 2011
SHISUI PREMIUM OUTLETS®	Inba, Chiba	421,000m	47,300㎡	41,900㎡	210	Open: Apr. 2013, Phase2 expansion: Apr. 2015, Phase3 expansion: Construction begins in Oct. 2017, Phase3 expansion: Sep. 2018
HANAZONO PREMIUM OUTLETS® Project	Fukaya, Saitama	170,000m²	-	-	-	-
KYOTO JOYO PREMIUM OUTLETS® Project	Joyo, Kyoto	270,000㎡	-	-	-	-

*Planned figure after expansion



Logistics Facility Business

List of Properties









Logicross Atsugi

Tokyo Ryutsu Center Distribution B Building

Logicross Kobe Sanda

Logicross Narashino

Name	Location	Site Area	Total Floor Area	Construction Start Date	Completion Date
Logicross Atsugi	Atsugi, Kanagawa	14,800m²	29,900㎡	-	Mar. 2017
Tokyo Ryutsu Center Distribution B Building	Ota, Tokyo	-	171,300㎡	-	Jun. 2017
Logicross Kobe Sanda	Kobe, Hyogo	20,000m²	14,400m²	-	Jun. 2017
Logicross Narashino	Narashino, Chiba	19,300㎡	39,100㎡	-	Mar. 2018
LOGIPORT Osaka Taisho	Osaka, Osaka	55,500m²	122,000m²	-	Mar. 2018
Osaka Nishi-Yodogawa Logistics Center	Osaka, Osaka	18,100m ²	38,300m²	Jul. 2017	Sep. 2018
Logicross Nagoya Kasadera	Nagoya, Aichi	33,200㎡	80,600m²	Sep. 2017	Jan. 2019
LOGIPORT Kawasaki Bay	Kawasaki, Kanagawa	134,800m ²	296,800m²	Dec. 2017	May 2019
Logicross Atsugi II Project	Atsugi, Kanagawa	17,300㎡	34,700㎡	FY2019	FY2020
Logicross Yokohama Kohoku Project	Atsugi, Kanagawa	8,000m²	16,000㎡	FY2019	FY2020
Saito Moegi Logistics Facility Project B District	Ibaraki, Osaka	15,800m²	31,700㎡	FY2020	FY2021
Saito Moegi Logistics Facility Project A District	Ibaraki, Osaka	51,000㎡	125,300㎡	FY2020	FY2022



Condominiums

Scheduled for delivery in FY2018 and FY2019



The Parkhouse Nishi Shinjuku Tower 60



The Parkhouse OIKOS Akabane Shimo

Name	Location	Site Area	Total Units	Units Not Available For Sale	Scheduled Delivery
The Parkhouse Urawa Tower	Saitama, Saitama	3,000㎡	146	4	May 2017
The Parkhouse Nakano Tower	Nakano, Tokyo	1,900㎡	178	29	Sep. 2017
The Parkhouse Nishi Shinjuku Tower 60	Shinjuku, Tokyo	7,500㎡	954	177	Nov. 2017
The Parkhouse Shinjuku Gyoen	Shinjuku, Tokyo	500m²	52	-	Nov. 2017
Brillia THE TOWER TOKYO YAESU AVENUE	Chuo, Tokyo	3,000㎡	387	-	Nov. 2017
The Parkhouse Chiyoda Kojimachi	Chiyoda, Tokyo	1,000㎡	77	18	Dec. 2017
The Parkhouse Gran Azabu Sendaizaka	Minato, Tokyo	800m²	11	-	Feb. 2018
The Parkhouse Nakanoshima Tower	Osaka, Osaka	6,600m²	894	-	Feb. 2018
Rokakoen The Residence	Setagaya, Tokyo	15,300㎡	389	-	Mar. 2018
The Parkhouse Kokubunji Shiki no Mori	Kokubunji, Tokyo	19,000㎡	494	-	Mar. 2018 (Forest), Oct. 2018(Garden)
The Parkhouse Higashitotsuka Residence	Yokohama, Kanagawa	9,500m ²	237	-	May 2018
The Parkhouse Shirokane 2-chome Tower	Minato, Tokyo	2,900m²	172	-	Aug. 2018
The Parkhouse Totsuka Garden	Yokohama, Kanagawa	5,000m²	129	-	Aug. 2018
The Parkhouse Sakurazaka Sunriant	Fukuoka, Fukuoka	12,700m	322	-	Oct. 2018
The Parkhouse Kanazawajo Koen	Kanazawa, Ishikawa	1,100m ²	68	9	Oct. 2018
The Residence Hibarigaoka	Nishitokyo, Tokyo	9,800m²	270	-	Nov. 2018
The Parkhouse OIKOS Kanazawa Bunko	Yokohama, Kanagawa	8,000m²	323	-	Feb. 2019
The Parkhouse Minamisenri Arena	Suita, Osaka	16,000㎡	330	-	Mar. 2019
The Parkhouse OIKOS Akabane Shimo	Kita, Tokyo	18,200m²	500	-	Mar. 2019
Makuhari Bay-Park Cross Tower & Residence	Chiba, Chiba	17,000㎡	497	-	Mar. 2019



Condominiums

Scheduled for delivery in FY2020



Name	Location	Site Area	Total Units	Units Not Available For Sale	Scheduled Delivery
The Parkhouse Tsudanuma Maebara Garden	Funabashi, Chiba	10,200m	178	-	Apr. 2019
The Parkhouse Toyocho Suihinkaku	Koto, Tokyo	3,300m²	117	-	May 2019
The Parkhouse Sagami Ono	Sagamihara, Kanagawa	2,000m²	136	-	Jun. 2019
The Parkhouse Akasaka Tower Residence	Fukuoka, Fukuoka	2,200m²	159	-	Sep. 2019
The Parkhouse Ebisu Minami	Shibuya, Tokyo	2,000m²	56	4	Sep. 2019
Leafia Tower Ebina Across Court	Ebina, Kanagawa	5,000m²	304	-	Jan. 2020
The Parkhouse Kobe Tower	Kobe, Hyogo	3,100m²	352	-	Feb. 2020
The Parkhouse Fukuoka Towers WEST	Fukuoka, Fukuoka	6,700m²	292	27	Mar. 2020

Residential Business



Condominiums

Redevelopment Project · Condominium Reconstruction Project

Redevelopment Project

Scheduled Delivery	Location	Project Name	Total Units
FY2018	Shinjuku, Tokyo	The Parkhouse Nishi Shinjuku Tower 60	954
FY2019	Chiba, Chiba	Makuhari Bay-Park Cross Tower & Residence	497
FY2020	Mitaka, Tokyo	Gracia Tower Mitaka	184
FY2021	Shinagawa, Tokyo	Crevia Tower Oimachi THE RESIDENCE	136
FY2021	Narashino, Chiba	Tsudanuma The Tower	759
FY2021	Adachi, Tokyo	Senju 1-chome District Redevelopment	180
FY2021	Atsugi, Kanagawa	Hon Atsugi Station South Exit District Redevelopment	160
FY2022	Bunkyo, Tokyo	Kasuga · Korakuen Station District Redevelopment	580
FY2023	Chuo, Tokyo	Harumi 5-chome District Redevelopment	2,600
FY2021	Kagoshima, Kagoshima	Kagoshima city Chuo-cho 19·20 Redevelopment	210
	Tokyo	-	Total 1,500*
FY2023 -	Kanagawa	-	Total 700*
	Saitama	-	Total 400*

Condominium Reconstruction Project

Scheduled Delivery	Location	Project Name	Total Units
FY2021	Minato, Tokyo	Maison Mita Reconstruction	110
FY2020	Shibuya, Tokyo	Ebisu Sun Heights Reconstruction	100
FY2021	Shinjuku, Tokyo	Maison d'or Waseda Reconstruction	120
FY2021	Fukuoka, Fukuoka	Fujisaki Jutaku Reconstruction	230
FY2023 -	Tokyo	-	Total 1,100*
F12023 -	Chiba	-	Total 700*



Tsudanuma The Tower

*Total of several planned projects



Rental Apartment

List of Properties




Parkhabio Akasaka Tower



The Parkhabio Yokohama Kannai

Name	Location	Site Area	Total Units	Construction Start Date	Completion Date
Parkhabio Ebisu	Shibuya, Tokyo	700m²	109	-	Oct. 2013
Parkhabio Azabu Mamianacho	Minato, Tokyo	1,600m²	81	-	Feb. 2014
Parkhabio Monzen Nakacho	Koto, Tokyo	900m²	129	-	Mar. 2014
Parkhabio Akihabara	Taito, Tokyo	500m²	73	-	Jun. 2014
Parkhabio Shibaura	Minato, Tokyo	700m²	84	-	Dec. 2014
Parkhabio Iidabashi	Chiyoda, Tokyo	500m²	113	-	Feb. 2015
Parkhabio Akasaka Tower	Minato, Tokyo	1,100㎡	212	-	Mar. 2015
Parkhabio Akihabara Est	Taito, Tokyo	400m²	54	-	Mar. 2015
The Parkhabio Ueno Residence	Taito, Tokyo	900m²	125	-	Nov. 2015
The Parkhabio Ueno	Taito, Tokyo	500m²	84	-	Jun. 2016
The Parkhabio Ueno Okachimachi	Taito, Tokyo	500m²	72	-	Aug. 2016
The Parkhabio Shinagawa Togoshi	Shinagawa, Tokyo	300m²	36	-	Nov. 2016
The Parkhabio Meguro	Meguro, Tokyo	700m²	104	-	May 2017
The Parkhabio Negishi 3-chome	Taito, Tokyo	500m²	45	-	Jul. 2017
The Parkhabio Yokohama Kannai	Yokohama, Kanagawa	500m²	85	-	Oct. 2017
The Parkhabio Sangen-jaya Terrace	Setagaya, Tokyo	900m²	56	-	Nov. 2017
The Parkhabio Nihonbashi Kodenmacho	Chuo, Tokyo	200m²	44	-	Nov. 2017
The Parkhabio Asakusa Komagata	Taito, Tokyo	300m²	41	-	Dec. 2017
The Parkhabio Shinjuku	Shinjuku, Tokyo	2,200m²	219	-	Feb. 2018
The Parkhabio Nihonbashi Hakozakicho	Chuo, Tokyo	400m²	50	-	Feb. 2018
The Parkhabio Waseda	Shinjuku, Tokyo	900m²	99	-	Mar. 2018

Residential Business



Overseas Residence

List of Properties



Wei Fong Dong Yue



Life Asoke-Rama9



The Gems

ame	Location	Site Area	Total Units	Completion Date
hina				
ei Fong∙Dong Yue	Changchun	130,000㎡	574	Dec. 2015
angzha, Nantong City	Jiangsu	98,000m²	1,100	2020
hailand				
spire Sathorn-Thapra	Bangkok	8,500m²	1,218	Nov. 2016
HYTHM Rangnam	Bangkok	3,200㎡	385	Nov. 2017
fe Pinklao	Bangkok	8,000m²	803	Nov. 2017
fe Asoke	Bangkok	10,700㎡	1,642	Apr. 2018
HYTHM Ekkamai	Bangkok	3,000m²	326	Sep. 2018
fe Sukhumvit 62	Bangkok	4,300m²	438	Jan. 2020
fe one Wireless	Bangkok	7,000㎡	1,344	Feb. 2020
fe Ladprao	Bangkok	11,000m²	1,615	Mar. 2020
fe Asoke-Rama9	Bangkok	14,000m²	2,248	Oct. 2020
alaysia				
conor 3	Kuala Lumpur	5,900m²	400	2019
ne Gems	Selangor	40,000㎡	676	ТВА

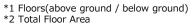
International Business



North America

List of Properties

Name	Location	Main Use	Site Area(m)	Leasable Area(m)	Floors*1 / Units	Completion Date
1271 Avenue of the Americas	New York, New York	Office · Retail	8,950	195,000	48/3	1959 Renovation completion in 2019
1221 Avenue of the Americas	New York, New York	Office · Retail	10,000	240,700	51/5	1972
		Office for sale			13/1	2016
Flushing Commons(Phase 1)	New York, New York	Residence	6,300	44,100	148	Aug. 2017
	TOTA	Retail			17/1	Aug. 2017
28 State Street	Boston, Massachusetts	Office · Retail	3,100	53,200	40/3	1968
Rockefeller Group Logistics Center(6 Bldg.)	Piscataway, New Jersey	Logistics	930,000	200,000*2	-	Dec. 2020
Boro Tower	Tysons, Virginia	Office · Retail	16,700	41,000	20/4	Oct. 2018
North Valley	Phoenix, Arizona	Rental Apartment	100,000	32,000	385	Nov. 2017
Goodyear	Goodyear, Arizona	Rental Apartment	97,000	27,000	326	Sep. 2018
The Ice House	Beverly Hills, California	Office	3,400	4,200	4	1925
UTA Plaza	Beverly Hills, California	Office · Retail	10,400	17,700	3/1	1985
Tri City Industrial Complex	San Bernardino, California	Logistics	76,000	39,500*2	1	Jun. 2018
Optimus Logistics Center (2 Bldg.)	Perris, California	Logistics	280,000	134,000*2	-	Aug. 2018





Flushing Commons



Boro Tower



Optimus Logistics Center

NORTH AMERICA



- ★ Mitsubishi Estate Group office and its project locations
- Major Project Locations



1221 Avenue of the Americas



1271 Avenue of the Americas

International Business



Europe

List of Properties

Name	Location	Main Use	Site Area(m) Leas	sable Area(ൻ) Fl	oors*1	Completion Date
Clive House	London, UK	Office	1,800	8,000	8/1	1930's
145 Leadenhall Street	London, UK	Office · Retail	-	1,500	9/1	1950
1 Victoria Street	London, UK	Office	7,900	31,200	9/3	1960's
150 Leadenhall Street	London, UK	Office	1,000	8,600*2	8/2	1977
6-8 Bishopsgate	London, UK	Office	1,700	21,100*2	23/2	1979
Warwick Court	London, UK	Office · Retail	3,300	18,300	8/2	2003
Central Saint Giles	London, UK	Office · Retail	7,900	38,800	11/2	2010
8 Finsbury Circus	London, UK	Office · Retail	2,200	15,900	9/2	2016
245 Hammersmith Road	London, UK	Office · Retail	5,000	24,000	12/1	Spring 2019
46 Rue La Boétie	Paris, France	Office	580	2,400	9	1964
Feringastrasse 10-12	Munich, Germany	Office	12,000	22,000	5/2	2003

^{*1} Floors(above ground / below ground)
*2 Total Floor Area






and its project locationsMajor Project Locations

Warwick Court





EUROPE





Central Saint Giles 8

46 Rue La Boétie

Feringastrasse 10-12

International Business



Asia / Oceania

List of Properties

Name	Location	Main Use	Site Area(m)	Leasable Area(m)	Floors / Units	Completion Date
Mix-use Development in Suzhou	Suzhou City, China	Residence	27,000	-	300	May 2016
Residential Development Project in Shanghai	Shanghai City, China	Residence · Retail	85,000	-	1,400	Dec. 2017
Logistics Development Project in Beijing(5 Bldg.)	Beijing City, China	Logistics	107,200	-	-	2018
Township Development Project in Chengdu	Chengdu City, China	Residence · Retail	75,000	-	3,400	2019
Taiwan Nangang Development Project(4 Bldg.)	Taipei City, Taiwan	Office·Hotel · Retail	67,000	200,000*	_	Grand Open in Dec. 2015
Taiwan Yucheng Development Project	Taipei City, Taiwan	Office · Residence	5,200	-	-	-
Taiwan Banqiao Residential Project	New Taipei City, Taiwan	Residence	5,700	-	-	-
Yoma Central(4 Bldg.)	Yangon, Myanmar	Office · Residence · Hotel · Serviced Apartment · Retail	40,000	-	-	2021
Le Meridien	Ho Chi Minh, Vietnam	Office	3,200	9,900	25	Dec. 2014
Capita Spring	Singapore	Office · Serviced Apartment · Retail	6,100	93,400*	51	2021
Daswin	Jakarta, Indonesia	Office	16,000	75,000	41	2021
Melbourne Quarter East Tower	Melbourne, Australia	Residence	4,400	-	719	2020
Circular Quay Tower	Sydney, Australia	Office · Retail	4,600	-	-	2021







Taiwan Nangang Development Project





★ Mitsubishi Estate Group office and its project locations • Major Project Locations

Melbourne

Sydney

Daswin Yoma Central Circular Quay Tower



Hotel Business

List of Properties



The Royal Park Hotel Kyoto Shijo



The Royal Park Hotel Osaka Midosuji

Hotel Management Business

Name	Location	Number of Rooms	Construction Begins	Open
Royal Park Hotel	Chuo, Tokyo	419	-	Jun. 1989
Yokohama Royal Park Hotel	Yokohama, Kanagawa	603	-	Sep. 1993
Sendai Royal Park Hotel	Sendai, Miyagi	110	-	Apr. 1995
The Royal Park Hotel Tokyo Shiodome	Minato, Tokyo	490	-	Jul. 2003
Marunouchi Hotel	Chiyoda, Tokyo	205	-	Oct.2004
The Royal Park Hotel Kyoto Sanjo	Kyoto, Kyoto	172	-	Jul. 2011
The Royal Park Hotel Fukuoka	Fukuoka, Fukuoka	174	-	Oct. 2011
The Royal Park Canvas Nagoya	Nagoya, Aichi	153	-	Nov. 2013
The Royal Park Hotel Tokyo Haneda	Ota, Tokyo	313	-	Sep. 2014
The Royal Park Hotel Kyoto Shijo	Kyoto, Kyoto	127	-	Apr. 2018
The Royal Park Canvas Osaka Kitahama	Osaka	240	-	Spring 2019
The Royal Park Canvas Tokyo Ginza	Chuo, Tokyo	125	-	Spring 2019
The Royal Park Hotel Osaka Midosuji	Osaka	350	-	Spring 2020
The Royal Park Hotel Kyoto No.3 Project	Kyoto	200	-	Fall 2021

Hotel Development Business

Name	Location	Number of Rooms	Construction Begins	Open
The Royal Park Hotel Kyoto Shijo	Kyoto, Kyoto	127	-	Apr. 2018
Smile Hotel Premium Osaka Higashi Shinsaibashi	Osaka, Osaka	216	Feb. 2017	Jul. 2018
Nishi Asakusa 3-chome Hotel Project	Taito, Tokyo	166	Mar. 2017	Fall 2018

Contact Information

Investor Relations Office, Corporate Communications Department Mitsubishi Estate Co., LTD.

+81-3-3287-5200

http://www.mec.co.jp/

<Disclaimer>

Regarding information on the properties of this material, it is based on judgment obtained from information available at the presentation date of this material.

Please be aware that actual information can result in different results depending on various factors.